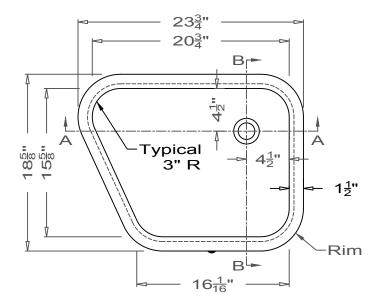
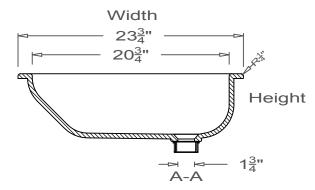
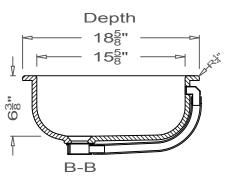
GRIF form INNOVATIONS®

Lavatory Sink

Formed **O-Overmount**







All drain holes are nominally 1 $\frac{3}{4}$ " in diameter and accept all standard drain hardware.

> All lavatory sinks come with an overflow drain assembly unless requested otherwise.

GRIF form_® Lavatory Sink - FR211660

GRIFform INNOVATIONS®