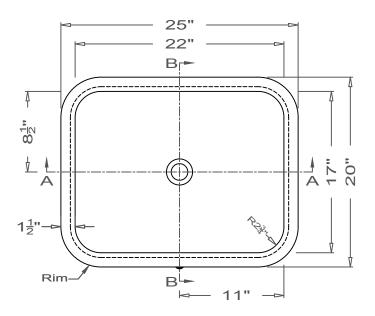
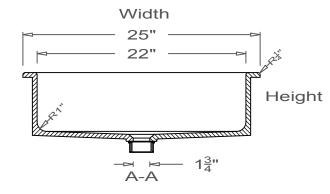
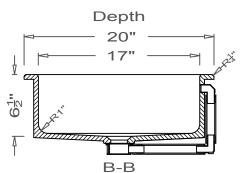
## GRIF form INNOVATIONS® Lavatory Sink

Round Corner O-Overmount



This style available in Heights from 3" to 12".





All drain holes are nominally 1  $\frac{3}{4}$ " in diameter and accept all standard drain hardware.

All lavatory sinks come with an overflow drain assembly unless requested otherwise.

 $\mathsf{GRIF} form_{\scriptsize{\$}}$  Lavatory Sink - RC221760

GRIFform INNOVATIONS®

The information herein is the property of GRIFform INNOVATIONS® or its subsidiaries, without written permission, any copying, transmission to others,